

www.sennetech.net

Sennetech, Inc. 6455 W. Bath Rd. Perry, MI 48872 U.S.A. Ph (517) 675-1150 Fax (517) 675-1151

PRODUCT DESCRIPTION

The SCT-1047 is a Pelco to Javelin control code translator designed to permit control of Javelin cameras from Pelco controllers. It receives Pelco RS-422 commands and transmits the appropriate commands in Javelin RS-232 format (9600 baud N81). There are four independent Javelin outputs.

The unit's operating mode is set with an internal configuration switch. It can be configured to accept either Pelco "P" or "D" code. The output can be Javelin code compatible with either JO208 ACUs or JO308 ACUs.

Input and output connections are made with mating screw terminal connectors. Front panel LEDs indicate status of power, receive, and transmit.

There is an optional 19" rack mount panel (one rack unit high).

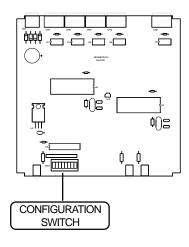
SPECIFICATIONS

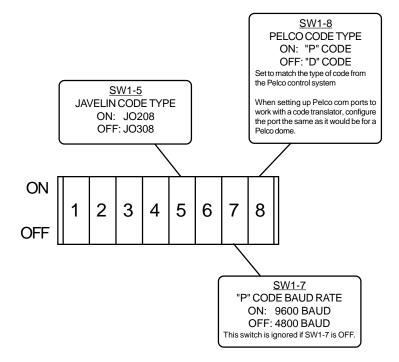
SIZE: WEIGHT: POWER: INDICATORS: PELCO RS-422 INPUT: JAVELIN RS-232 OUTPUTS: 5.57"W x 1.52H x 5.45D
1.5 lbs.
9Volt to 15Volt AC or DC at 75ma
Front panel LEDs: Power, Rx, & Tx
(1) mating 3-pin screw terminal connector
(4) mating 3-pin screw terminal connectors

SETTING THE SWITCHES

To set the configuration switches, remove the back panel, which is secured by two screws. Then slide the cover back to expose the switches.

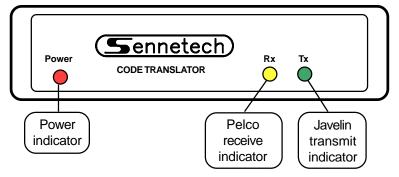
The switches can be changed while the code translator is powered up and the new settings will take effect immediately.



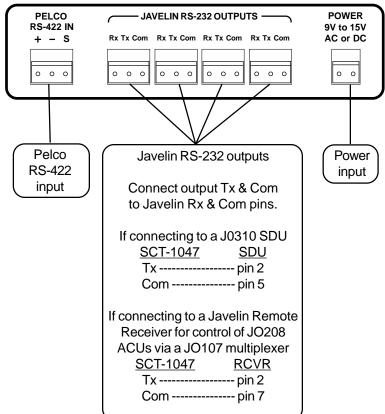


INSTALLATION

FRONT PANEL



REAR PANEL



OPERATION

Pan, Tilt, Zoom, Focus, and Iris commands are converted directly. Additional functions use the following table.

PELCO COMMAND	JAVELIN COMMAND
Prog Pset 1 to 16	Store Pre-position (1 to 16)
Goto Pset 1 to 16	Recall Pre-position (1 to 16)

Pelco Program Preset [61] to [68] commands set the Javelin camera movement limits.

61 Set	Set Right Limit
62 Set	Clear Right Limit
63 Set	Set Down Limit
64 Set	Clear Down Limit
65 Set	Set Left Limit
66 Set	Clear Left Limit
67 Set	Set Up Limit
68 Set	Clear Up Limit

There are six Javelin "F" or "R" commands that can be used to control relays. Pelco Aux commands are converted to these commands.

R1
R2
R3
R4
R5 or Auto Scan
R6 or Random Scan